SVS SoundPath Speaker Level Subwoofer Adapter

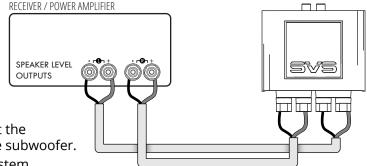
Thank you for choosing SVS. The following instructions will assist you in connecting and using the Sound-Path Speaker Level Subwoofer Adapter. More information and details can be found at: **www.svsound.com/products/soundpath-speaker-level-subwoofer-adapter**

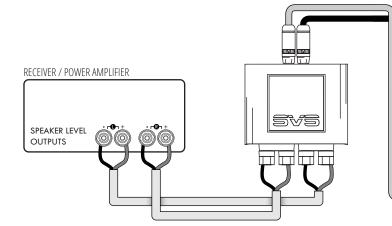
Connecting to a Receiver or Amplifier

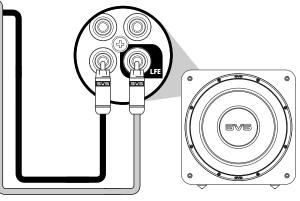
- Make sure all connected components are switched off.
- Connect the Positive and Negative speaker level connections from the Left and Right speaker outputs of your Amplifier or Receiver to the corresponding binding posts of the SoundPath Speaker Level Subwoofer Adapter.
- The binding posts accept bare wire, banana, or spade connectors. Be sure to follow the correct channel and polarity markings.
- Your adapter will power on as soon as it's connected to the AV receiver or amplifier.

Connecting to a Subwoofer

- Using a conventional RCA (Line Level) cable, connect the RCA outputs of the Adapter to the RCA inputs of the subwoofer.
- You may now power-on other electronics in your system.







NOTE: This product is not recommended for use with Differential Amplifiers. These types of amplifiers are very rare, but if you are unsure, please contact us.

NEED HELP? If you require assistance, please contact our Customer Service team by clicking the Support widget on our website to call, chat or email.

5-year Unconditional Warranty

SVS offers the industry's most comprehensive warranty on all our products. SVS warrants the SoundPath Speaker Level Subwoofer Adapter to be free from defects in the workmanship for five years from date of purchase.

This warranty and the SVS customer Bill of Rights can be viewed online at **www.svsound.com/bill-of-rights.**

Share Your Thoughts

At SVS, we strive to deliver products that surpass every expectation. After you have had an opportunity to install and audition your SoundPath Speaker Level Subwoofer Adapter, please feel free to share your comments and feedback at any of the below links.



Write a review at svsound.com



Post at facebook.com/SVSound



Follow at instagram.com/SVS_Sound



Subscribe at youtube.com/SVS_Sound



Post (formerly tweet) @SVS_Sound

SoundPath Speaker Level Subwoofer Adapter Features and Specifications:

Input Input Impedance Output Output Impedance Attenuation Power Frequency Response THD+N @ 10V Dimensions Product Weight Packaged Weight Stereo 5-Way Speaker Level Binding Posts 4.85 kohm Stereo RCA 150 ohm -30dBV step down 500W RMS / 1,000W Peak 10Hz - 80kHz (+/- 0.01dB) <0.03% (10Hz - 80kHz) 1.5" (37.3mm) H x 3.9"(98.8mm) W x 4.1" (103.1mm) D 0.6 lbs (0.28 kgs) 1.0 lbs (0.46 kgs)

340 Victoria Rd. Youngstown, OH, United States

www.svsound.com

